A Brief Primer on Pruning vs Training of Trees


MGIA Conference 2024

Functional Pruning Practices

- Establishment Training
- Maintenance Pruning
- Risk Management Pruning
- Architectural Pruning
- Production Pruning
- Repair Pruning
- Utility Clearance



Maintenance Pruning




Maintenance Pruning



Removing Suckers & Trunk Sprouts on Osage Orange




Risk Management Pruning



Risk Management Pruning




Architectural Pruning



Production Pruning



Repair Pruning



Repair Pruning



Utility Clearance





Research-based Pruning: Making The Cuts


- Smaller Is Better
- Remove Branches With Included Bark
- Remove Codominant Leaders
- Maintain Healthy Live Crown Ratios
- Target Cuts Whenever Possible
- Avoid Flush Cuts
- Pruning Paints Mostly Change Colors
- Minimize Bark Ripping...It's Embarrassing
- Timing?




Smaller And Rounder Is Better



Remove Branches/Leaders With Included Bark In Their Unions



Remove Branches/Leaders With Included Bark In Their Unions



Remove Codominant Leaders When They Are Small




...But Not Always. Know Your Tree



Hedge Maple (*Acer campestre*)

Discovery Elm (Ulmus davidiana var japonica 'Discovery'

Live Crown Ratio (LCR): % of a tree's height that is photosynthetic



100%

60%


30%




Maintain Healthy 75% Live Crown Ratio For Conifers



Target Cuts, Whenever Possible



Target Cuts, Whenever Possible



I Said...Whenever Possible



Avoid Flush Cuts



Pruning Paints Mostly Change Colors



Minimize Bark Ripping



Timing Of Pruning?



Timing Of Pruning? It Depends

- Winter? Less Debris, Easier To See Tree Form
- Winter? Lowest Chance Of Spreading Oak Wilt
- Winter? Inconclusive For Spreading Dutch Elm Disease
- Late Winter/Early Spring? Best For Fruit Trees
- Spring/Early Summer? Birches & Maples "Bleed?" Tree Have No Blood
- Spring/Early Summer? Wounds Occlude Fastest
- Spring/Early Summer?
- Summer? Best Time For Pines
- Late Summer/Early Autumn? Best For Spruce/Fir

Training Trees: Form Follows Function

- Lawn Tree
- Campus Tree
- Residential Boulevard Tree
- Arterial Boulevard/Alley Tree
- Barrier Tree
- Fruit Production
- Architectural, aka Specialty Training

Young Tree Training (1st 15 years): Lawn Trees



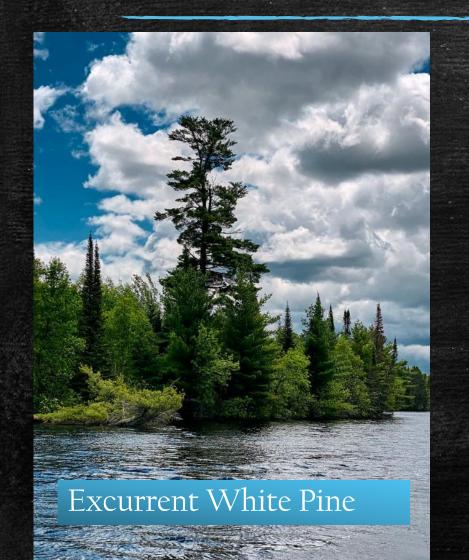
Lawn, Boulevard, Alley Trees: General Goals


- Train Most Trees As Excurrent To Begin
- Crown Raise Gradually, But Keep Healthy LCR
- Allow Medium/Large Trees To Go Decurrent @33-50% Mature Height
- Pruning Cycles @1-5 Years For First 15 Years






Trees Are Either Excurrent or Decurrent @ Maturity





(some) Excurrent Tree Examples

- Firs (Abies) • White Pine Douglas-Fir (Pseudotsuga) Littleleaf Linden Northern Pin Oak Catalpa
- Big-toothed Aspen




(some) Decurrent Tree Examples

 White Oak (Quercus alba) Crabapple Hackberry Sugar Maple American Elm. Hawthorn Willows



Train Most Young Trees As Excurrent




Train Most Young Trees As Excurrent




Some Exceptions To The Excurrent Guideline

- Majority Of Apple Trees, Including Crabapples
- Hedge Maple (Acer campestre)
- Wafer-ash (Ptelea trifoliata)
- Most Serviceberries (Amelanchier species)
- Amur Maple (Acer ginnala)
- Witch Hazel (Hamamelis species)
- Star Magnolia (Magnolia stellata)




Location: Residential Lawns, Gardens, Sidewalks



6.5' Or More Clearance

Parks And Campuses



8+ Feet Of Clearance For Maintenance Equipment

Boulevard/Street/Alley Trees



Crown Raise Gradually, Keeping Healthy LCR


Boulevard Tree Clearance: 14 Feet

Campus/Park Tree Clearance: 8.5 Feet Residential Lawn Tree Clearance: 6.5 Feet

When To Allow Medium To Large Trees To Go Decurrent?



Acceptable Decurrent As A Function of Size



Small Trees Can Safely Become Decurrent Low To The Ground

Acceptable Decurrent As A Function of Size



Larger Trees Ideally Become Decurrent At About 1/3-1/2 Ultimate Height

Too Low To Become Decurrent




Coffeetree (Gymnocladus)

Princeton Elm

One-Three Year Pruning Cycles

The Fastest:

- Valley Forge Elm
- Princeton Elm
- Cathedral Elm
- Willows
- Cottonwood
- Silver Maple
- Most Aspen
- Freeman Maples
- Tulip Poplar aka Tulip Tree
- Yellowwood
- Mancana Ash





Three To Five Year Pruning Cycles

Katsura Tree

Won't Win Any Races:

- Katsura Tree
- Ironwood
- Musclewood
- Hemlock
- Ginkgo
- Bur or White Oak
- Sugar Maple
- Ohio Buckeye
- Balsam Fir
- Honeylocust
- Coffeetree
- Hackberry

Pruning Apples For Fruit Production

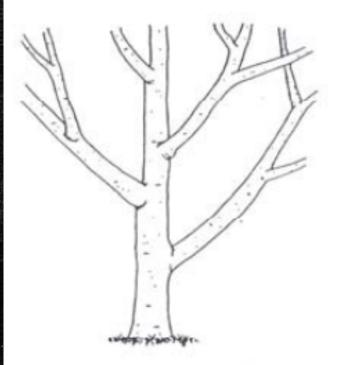


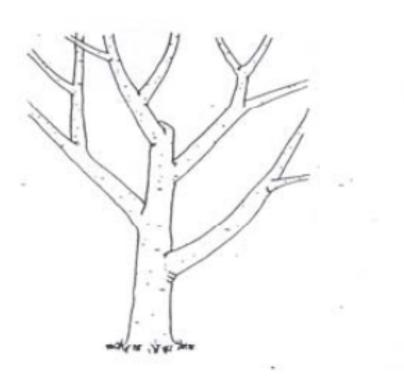
Control Height For Fruit Trees or Anything

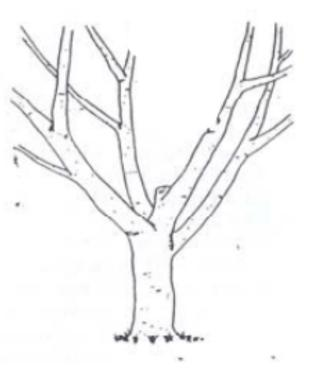
Central Leader

Modified Central Leader

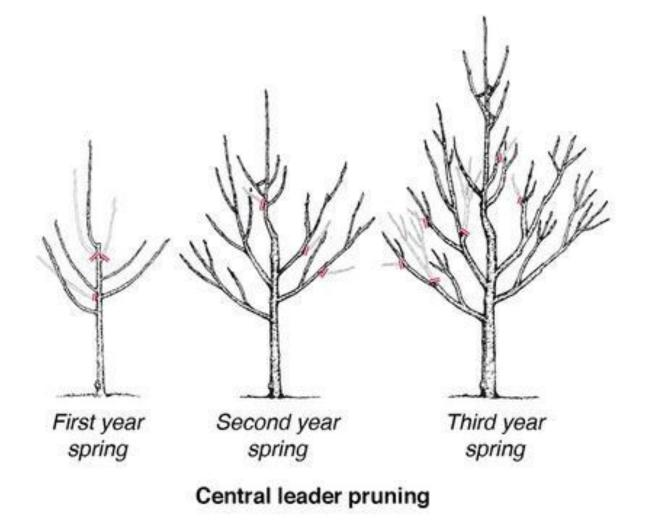
Vase or Multiple Leader





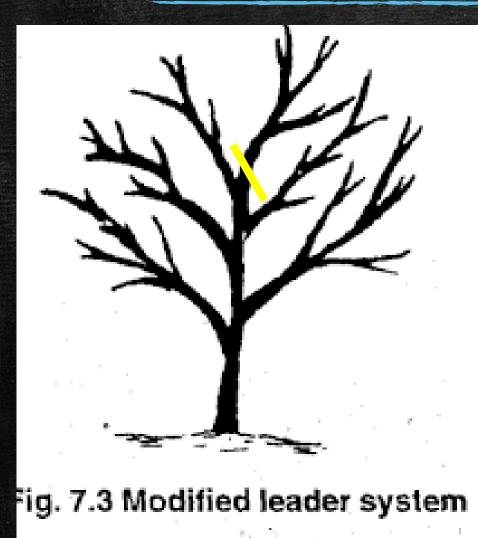


Central Leader On Dwarfing Rootstock





Modified Leader For Height Control





Vase Or Multiple Leader System



Spacers To Eliminate Inclusion & Codominance



Architectural aka Specialty Tree Development



Rows of willow trees two years after pollarding.











Selecting And Setting Up A Pleached Tree Group




Selecting And Setting Up A Pleached Tree Group



Selecting And Setting Up A Pleached Tree Group




Selecting And Developing Topiary



Selecting And Developing Topiary



Selecting And Developing Topiary



Gary Johnson Professor Emeritus Urban & Community Forestry University of Minnesota

johns054@umn.edu